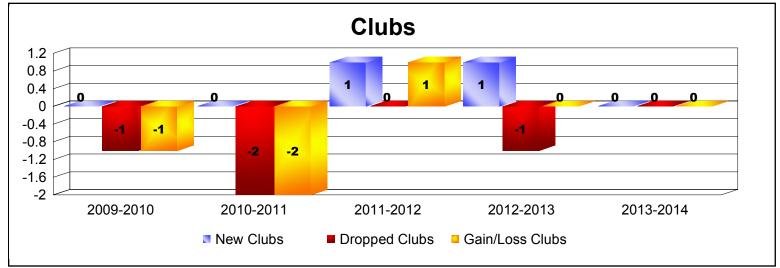
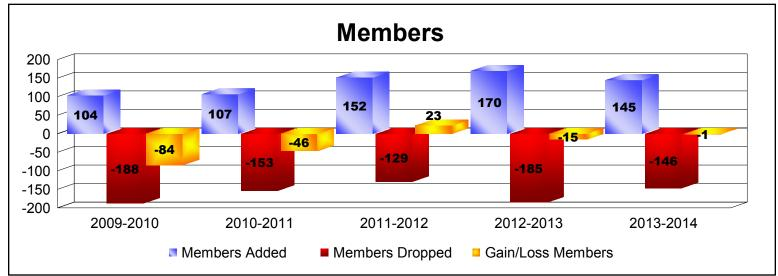
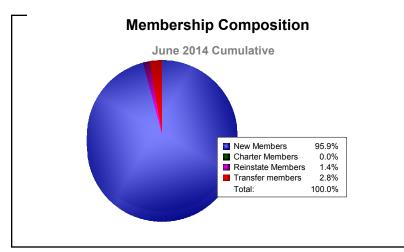
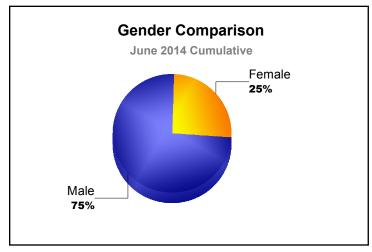
District 9 EC As of June 2014 Cumulative

Year	New Clubs	Dropped Clubs	Gain/ Loss Clubs	New Members	Charter Members	Reinstate Members	Transfer Members	Total Member Added	Total Members Dropped	Gain/ Loss Members
2009-2010	0	-1	-1	96	0	6	2	104	-188	-84
2010-2011	0	-2	-2	90	0	11	6	107	-153	-46
2011-2012	1	0	1	101	37	3	11	152	-129	23
2012-2013	1	-1	0	130	22	5	13	170	-185	-15
2013-2014	0	0	0	139	0	2	4	145	-146	-1
Average	0	-1	0	111	12	5	7	136	-160	-25









MBR0065 Page 1 of 1 9/2/2014 12:31:06PM